

POE-SW806GM-Solar

Managed Solar PoE Switch with Built-in MPPT Solar Charge Controller, L2 Management



Outstanding Features

- **SOLAR PoE SWITCH** Industrial PoE Switch with built–in MPPT solar charge controller, working directly with PV solar panels (Max. 300W) and batteries to supply non–stop PoE power for security cameras, Wireless bridges, LED lights, etc.
- FOUR PoE OUTPUTS Port 1–2: 802.3af/at PoE+ 30W or passive 24V output; Port 3–4: Up to 802.3bt PoE++ 90W output; Total PoE budget 120W.
- SMART BATTERY MANAGEMENT Local battery status LED indicator and remotely battery management, compatible to battery types (Lead Acid, Lithium or LifePO4 Lithium batteries), 12V or 24V up to 10A.
- L2 MANAGEMENT VLAN, STP, Link Aggregation, QOS, MAC/IP Based ACL, etc. Managed via WEB GUI, CLI or SNMP
- **ALARM I/O** Support alarm input and trigger alarm output by temperature sensor, PoE device offline, etc.
- REMOTE CONTROL Low voltage cut–off protection, intelligent PD alive check, PoE On/Off control or PoE output schedule
- INDUSTRIAL DESIGN Designed for harsh environment (-40 °F ~ 176 °F), Fanless metal enclosure, 6KV surge protection, DIN rail mount

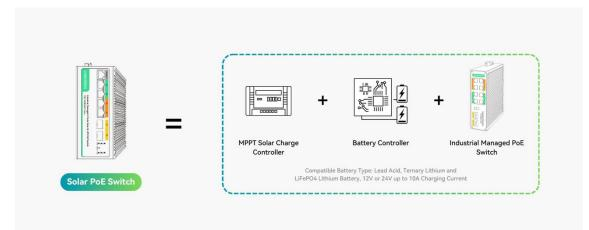
LINOVISION

Specification

Interface	4 10/100/1000Mbps RJ45 Ports
	2 1000Mbps SFP Slots
	1 Console Port
PoE Ports (RJ45)	Port 1–2: 802 .3af/at PoE+ 30W
	or passive 24V
	Port 3-4: 802 .3af/at/bt PoE++ 90W
	Port 5–6: SFP Slot with 1000Mbps
Network Media	10BASE-T: UTP category 3, 4, 5
	cable (maximum 100m)
	100BASE-TX/1000Base-T: UTP
	category 5, 5e, 6 or above cable
	(maximum 100m)
	1000BASE-X: MMF, SMF
	1000Base–L X:62 .5µm/50µm
	MM(2m~550m) or 10μm SMF
	(2m~5000m)
Fan Quantity	Fan less
Power Consumption Power Supply	120W (max. with PoE device connected) 5W Max (without PoE output) For 12V Battery: DC 15–32V
rower suppry	For 12V Battery: DC 30–57V
	DC IN:12–57V
Power Priority	Solar Power>DC>Battery
Solar Controller Input	≤32V(12V standard)
	≪45V(24V standard) ≪45V(24V standard)300W Max
Battery Type	Lead acid/lithium/lifepo4
Battery Input	12/24V 10A
Exchange Capacity	12Gbps
Packet Forwarding Rate	8.94Mpps
Mac Address Table	8k
Packet Buffer Memory	4 . 1Mb
Jumbo Frame	10240Bytes
Protection Level	6kV Surge Immunity
	6kV Air Discharge
Certification	CE, FCC, RoHS
Package Dimension	230×165×79mm
Switch Dimension	157×115×67mm
Gross Weight	1.49kg
Net Weight	1.3kg
Package Contents	1 x Industrial PoE Switch
	1 x Temperature Sensor
	1 x Screw Driver
	1 x Quick Installation Guide
Working Temperature	-40°C ~80°C
Storage Temperature	
Installation	DIN- rail
Working Humidity	5%-95% (Non-condensation)
Storage Humidity	5%-95% (Non-condensation)
Spanning Tree VLAN	IEEE 802 . 1D -STP, IEEE 802 . 1w -RSTP, IEEE 802 . 1s -MSTP
	Max 4K VLAN Groups, 802.1q Tagged VLAN, MAC-based VLAN, IP-based VLAN, Protocol-based VLAN, Selective QinQ,
Deut	802.1q-based VLAN, Voice VLAN
Port Security	LACP, Jumbo Frame, Port Shutdown, Link Aggregation(Up to 8 aggregation groups and up to 8 ports per group), Port
	mirroring(One-to-One Many-to-One Tx/Rx/Both)
	Standard IP-based ACL , Extended IP based ACL , MAC IP-based ACL , MACARP-based ACL , IPv6-based ACL , ACL Port
QOS	Filtering, Time-based ACL
	Port-based (uplink and downlink traffic of a single port can be restricted), 802. 1p-based Classification, Support WRR, SP, WFQ, DSCP-Based Classification, ACL-Based Classification
2 Multicast	
L2 Multicast IPv6	IGMP Snooping V1/V2/V3 , MLD Snooping , MVR IPv4/IPv6 Dual Protocol Stack , IPv6 Neighbor Discovery, Support manual address configuration , stateless address auto-
	PV4/IPV6 Dual Protocol Stack, IPV6 Neighbor Discovery, Support manual address configuration, stateless address auto- configuration and stateful address configuration obtained through DHCPv6 client, - IPv6 TFTP,
	configuration and stateful address configuration obtained through DHCPV6 client, - IPV6 TETP, IPv6 SNMP, ICMPv6, IPv6 Path MTU Discovery, IPv6 SSH, Tracert6
	Web-based GUI, Command Line Interface (CLI) through console port, telnet, SSH, SNMPv1/v2c/v3 Trap/Inform RMON (1, 2)
Management	3, 9)groups, Password Recovery, SNTP, System Log, 802. 1ab
	LLDP/LLDP-MED, UDLD, Traceroute, Ping, CPU Monitoring, Firmware upgrade, Configuration export/import, Support SNTF
	based IPv4 and IPv6, DHCP/BOOTP Client
	pasou ii v- dilu ievo, DHOF/DOOTE Olidiit

LINOVISION

Built-in MPPT Solar Charge Controller

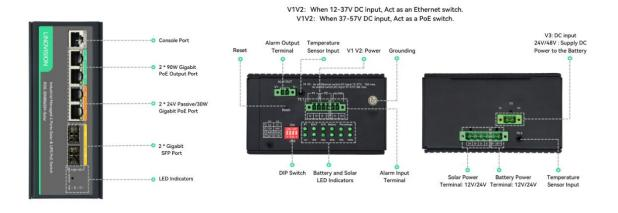


Application

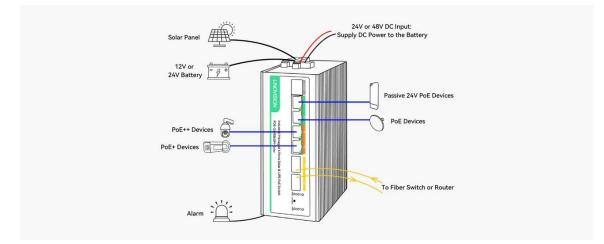


LINOVISION


Panel Connection



Connection Diagram



Dimensions



Weight:1.28 kg (2.82 lb)